

Data sheet

Shut-off Valve Types BML and BMT



BM is a manual shut-off valve designed for installation in the liquid, suction and hot gas lines of refrigeration plant.

Features

- Can be used for HCFC,HFC and HC refrigerants
- Fitted with three stainless steel diaphragms that prevent leakage throughout the operating life of the valve.
- Valve plate of polyamide nylon to give complete shut-off with minimum torque.
- Valve cover with counter-seat to prevent the ingress of moisture.



Shut-off Valve, types BML and BMT



Technical data

Temperature range	-55 – 100 °C
Working range	$\Delta p = -1 - 21 \text{ bar}$
Max. working pressure	PS/MWP = 28 bar/406 psig
Max. test pressure	Pe = 36.4 bar/528 psig

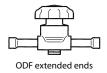
Approvals

UL CE

Ordering







Straightway version



Only solder versions are allowed for flammable refrigerants

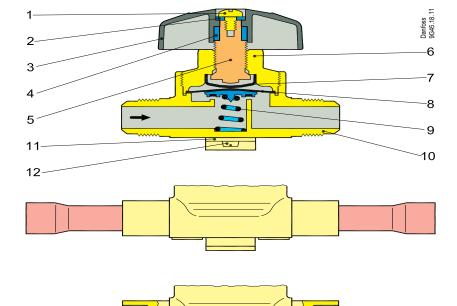
Straightway version —— Only solder versions are allowed for harmhable reinigera								
Туре	Connection		K _v value (calculated value)					
		Flare	ODF solder	ODF extended ends	[m³/h]			
BML 6	¹/₄ in.	009G0101	009G0102	009G0202	0.3			
BIVIL 0	6 mm	_	009G0108	009G0208	0.3			
BML 10	³ / ₈ in.	009G0127	009G0122	009G0222	0.84			
BIMIL 10	10 mm	_	— 009G0128 009G0228		0.84			
DAIL 12	¹ / ₂ in.	009G0141	009G0142	009G0242	1.5			
BML 12	12 mm	_	009G0148	009G0248	1.5			
BML 15	⁵ / ₈ in.	009G0168	009G0170	009G0262	2.2			
DIVIL 13	16 mm	_	009G0170	009G0262	2.2			
DMI 10	³/ ₄ in.	_	009G0181 —		2.9			
BML 18	18 mm	_	009G0184	_	2.9			
BML 22	⁷ / ₈ in.	_	009G0191	009G0291	2.9			
BIVIL 22	22 mm	_	009G0191	009G0291	2.9			

Threeway version

Туре	Connection		K _v value (calculated value)				
		Flare ODF solder ODF extended ends					
BMT 6	¹/ ₄ in.	009G0105	_	_	0.3		



Design / Function



- 1. Screw
- 2. Washer
- 3. Handwheel
- 4. Driver
- 5. Spindle
- 6. Cover
- 7. Thrust pad
- 8. Diaphragm with valve plate
- 9. Spring
- 10. Valve body
- 11. Bracket
- 12. Screw

The shut-off valves are fitted with three diaphragms of stainless steel which ensure long operating life.

BM valves are available in straightway, and threeway versions (BMT).

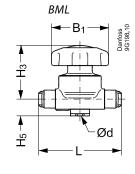
The side connection of the three-way BMT can be shut off, but the end connections will always remain open. The BM can be fitted with a mounting bracket. Valve body, cover and spindle are made of brass, the handwheel (3) of coloured plastic. BM valves have a triple diaphragm seal (8) which is designed in such a way that the tension in the diaphragms lift the valve plate from the seat when the valve is opened.

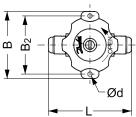
The valve plate itself is made of nylon and gives complete shut-off when the handwheel is lightly tightened.

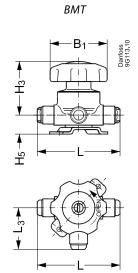
The thrust pad (7) prevents direct contact between spindle (5) and diaphragms (8). This also contributes to increased valve life. The spring (9) is able to hold the valve open at operating pressures down to -1 bar (pe). The counter-seat in the cover (6) prevents the ingress of moisture in fully open position. When the valve is opened, the pressure on the outlet side must not exceed the pressure on the inlet side by more than 1 bar.



Dimensions [mm] and weights [g]





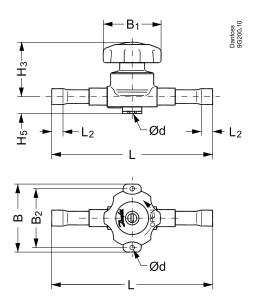


Flare version

Туре	H ₃	H ₅	L	L ₃	В	B ₁	B ₂	ød	Net weight
BML 6	46	15	77	_	62	50	50	5	290
BML 10	49	15	85	_	62	50	50	5	328
BML 12	56	18	102	_	70	60	56	6	568
BML 15	66	19	118	_	83	71	69	6	846
BMT 6	46	19	65	32.5	62	50	50	5	290

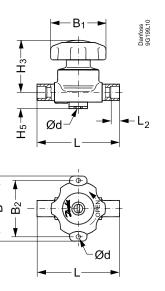


Dimensions [mm] and weights [g]



ODF solder extended ends version

Туре	H ₃	H₅	L	L ₂	В	B ₁	B ₂	ød	Net weight
BML 6	46	17	117	7	62	50	50	5	282
BML 10	49	16	117	9	62	50	50	5	312
BML 12	55	18	128	10	70	60	56	6	522
BML 15	66	20	165	12	83	71	69	6	816
BML 22	66	22	181	17	83	71	69	6	902



ODF solder version

Туре	H ₃	H ₅	L	L ₂	В	B ₁	B ₂	ød	Net weight
BML 6	46	17	65	7	62	50	50	5	274
BML 10	49	16	72	9	62	50	50	5	308
BML 12	55	18	87	10	70	60	56	6	508
BML 15	65	20	106	12	83	71	69	6	790
BML 18	66	22	103	14	83	71	69	6	816
BML 22	66	22	103	17	83	71	69	6	828

Danfoss can accept no responsibility for possible errors in catalogues, brochures and other printed material. Danfoss reserves the right to alter its products without notice. This also applies to products already on order provided that such alterations can be made without subsequential changes being necessary in specifications already agreed.

All trademarks in this material are property of the respective companies. Danfoss and the Danfoss logotype are trademarks of Danfoss A/S. All rights reserved.